# WHITMAN



Student Welcome Guide

Fall 2021





## FROM THE Dean of Students

#### WELCOME TO THE WHITMAN COMMUNITY.

It's a word you'll hear a lot as a student at Whitman: community. Let me assure you, it's not something we take lightly. After more than a year of "social distancing," we still believe deeply in social connection. We know that for most of you, your high school studies and activities were disrupted. We want to help you build new bonds and community. That is what we are welcoming you to: a place that connects you socially to others engaged in common learning and living pursuits.

You will encounter many kinds of communities while you are a student here. First and foremost, you'll find a supportive academic community. That community is here to push you outside of your intellectual comfort zone and expand the way you think about the world and your place in it. The academic community includes your professors—a group of extraordinarily talented teachers whose time in the classroom is informed and enhanced by their ongoing scholarly and creative work. These remarkable scholars and artists are anxious to share with you their vast experience and passion for teaching and learning, and support you while you stretch your mind.

But there's also the community you develop with your fellow students. You'll build this community through your learning in our First Year Seminars. You'll craft it over study sessions, shared meals and research projects. While you and your classmates push each other academically, you'll also develop deep bonds. That's where our academic community also becomes a social community.

You'll be part of a community of students who are excited about the world of ideas, topics, activities and causes. More than 100 different student organizations wait for you to join them. Your residence hall neighbors will become friends. Your professors will become mentors and confidants. Staff members across campus are allies, guiding you and offering resources to help you thrive and overcome any challenges you face.

This is an exciting time to think about the community you will join when you get here. It will shape you in ways you can't yet anticipate. And we know that you will shape us, too. That's what community—and Whitman College—is all about.

Welcome to Whitman. Our Whitman. Your Whitman.

With gratitude,

Kazi Joshua

Dean of Students and Vice President for Student Affairs

### WE'RE SO EXCITED to welcome you to

Whitman College. We are working hard to prepare an orientation program that is designed to give you and your family an introduction to the **ACADEMIC AND SOCIAL CULTURE** of our campus and community.

Soon, you will begin receiving our **MONDAY EMAILS** from Senior Associate Dean of Students Juli Dunn. These emails will help you prepare for your life at Whitman, as well as share updates about our orientation schedule and fall semester. Whitman families will get emails over the summer to help keep them up to date too.

Make sure to activate your Whitman email (see instructions on page 5), and check your account regularly so you don't miss these important updates.

Move-In Day is

Wednesday, Aug. 25, 2021. You'll get your assigned check-in window in your Whitman email!

#### **Arrival and Check-in**

- Students will be able to check in to their residence halls beginning on Wednesday, Aug. 25. We'll send an assigned check-in time to your Whitman email as the date gets closer.
- Families who need overnight accommodations in Walla Walla are encouraged to make reservations as soon as possible. Information about lodging, restaurants and activities in our community is available at wallawalla.org. If you need more information about traveling to Walla Walla, go to whit.mn/traveling.

#### **New Student Orientation**

New Student Orientation will begin on the evening of Wednesday, Aug. 25, following move-in. The schedule will be available at **whitman.edu/orientation** later this summer. Plus: Learn more on page 16.

#### **Family Orientation**

Family Orientation will be held Wednesday and Thursday, Aug. 25-26. The programming will be livestreamed for families who are unable to attend in person. More information about Family Orientation will be posted at whitman.edu/parents.

We're here to help! If you have questions, please call Student Activities, home to New Student Orientation, at 509-527-5208—or email Juli Dunn or Dorothy Mukasa.



Juli Dunn
Senior Associate
Dean of Students
dunnil@whitman.edu



Dorothy Mukasa Assistant Director of Student Activities mukasad@whitman.edu

## Your To-Do List

## ALL THE THINGS YOU'LL GET FROM US, AND WHAT WE NEED FROM YOU, BEFORE CLASSES START

#### ITEMS YOU WILL RECEIVE FROM WHITMAN COLLEGE

The New Student Orientation schedule will be posted at whitman.edu/orientation as soon as it is available.

**LOOK FOR REGULAR EMAILS** from Senior Associate Dean of Students Juli Dunn. These will come every Monday until classes begin.

**MID-JUNE:** Descriptions for the First Year Seminar's learning communities will be sent to your Whitman email.

**JULY:** Annual payment invoice from the Business Office arrives in the mail.

**AUGUST:** Your residence hall room assignment and fall schedule will come to your Whitman email. You will also receive a housing confirmation by mail.

#### ITEMS YOU MUST COMPLETE FOR WHITMAN COLLEGE

#### **BY JUNE 15**

- **COMPLETE** your housing preferences questionnaire in the applicant portal.
- ACTIVATE your Whitman email: whit.mn/acct.
- COMPLETE the online advising questionnaire: whit.mn/pmaq. To log in to the questionnaire, use the Whitman username/password you get when you activate your email account.
- ATTEND one group advising session: whit.mn/new-student-advising.

#### **BY JUNE 25**

■ **SUBMIT** your four preferred learning communities for the First Year Seminar. You will receive a form in your Whitman email.

**OPTIONAL: ATTEND** department advising sessions (June 16-18): **whit.mn/new-student-advising**.

#### **BYJULY 15**

- **SEND** your final high school or college transcripts from all previous institutions to the Office of Admission.
- **REQUEST** College Board send AP reports to Whitman (if applicable).
- **REQUEST** International Baccalaureate send IB certificates to Whitman (if applicable).
- **SUBMIT** transfer credit eligibility form online: whit.mn/tcred (if applicable).
- **SUBMIT** your photo for your Whitman ID. Watch your Whitman email for instructions.

- **COMPLETE** the AlcoholEdu online learning module. You will receive a link to the program in your Whitman email in June.
- **COMPLETE** any applicable placement test, such as calculus, chemistry and languages: whit.mn/place.
- If you are requesting a Deferred Payment Plan for Fall 2021, select option 2 on the "Invoice for the 2021-2022 School Year" and return to Student Accounts with \$25 to cover the contract setup fee. Learn more about payment options and make online payments at whitman.edu/business-office.

#### BY JULY 21

■ MEETWITH a pre-major advisor virtually to complete your course wish list: whit.mn/new-student-advising.

#### **BY AUG. 15**

- **COMPLETE** the sexual assault prevention online learning module. You will receive a link to the program in your Whitman email in July.
- **COMPLETE** your profile in Handshake, our job and internship platform: **whit.mn/handshake**.
- COMPLETE your student check-in: whit.mn/checkin (not available until June 15)
- **SEND** your payment for the 2021 fall semester to Student Accounts, along with the "Invoice for the 2021-2022 School Year" (payment option 1).
- COMPLETE OnboardU online orientation modules. orientation.whitman.edu.



### **Activate Your Whitman Accounts**

A key step to being a student at Whitman is activating your Whitman account and email. This will ensure you receive timely updates and can access all required forms through the MyWhitman portal.

- → Go to whit.mn/acct.
- -> Read through the Acceptable Use Policy.
- Enter your first name, last name and Whitman ID number (also known as your WID#) in the boxes provided. Your ID number was emailed to you in your first Monday email from Juli Dunn, the senior associate dean of students.
- → Write down the username and temporary password.

  IMPORTANT TIP: Once you go past the screen with your username and password, you cannot return to this screen. Please write it down.
- → Click the given link to change your initial password.

Your new password must:

- Be at least 8 characters long
- Contain at least one lowercase letter, one uppercase letter, and one number or symbol

Note: No one else can access your password. If you forget it, email helpdesk@whitman.edu to have it reset.



Whitman's email system, Whitmail, is run by the Google platform. You can access your email, Google Drive and Google Apps through the Whitmail system.

#### TO LOG IN:

- Go to whitmail.whitman.edu.
- Log in with the Whitman username and password you set above.

#### **Upload Your Student ID Photo**

To save time during orientation check-in, we ask that you upload your own photo for your Whitman ID card.

- Watch for instructions in your Whitman email.
- See photo requirements and tips at whitman.edu/student-ids.


#### **Need Assistance?**

During the school year, the Whitman College Technology Services (WCTS) Help Desk is open Monday through Friday, from 8 a.m. to noon and 1 to 5 p.m. Summer hours may vary.

- Call: 509-527-4976
- Email: helpdesk@whitman.edu
- Chat: support.whitman.edu
- Go Online: kb.whitman.edu to search our Knowledge Base database
- Get more tech tips for new students at whit.mn/tech-tips







## **Your New Home**

During your time at Whitman, you'll meet people from diverse backgrounds who will push you to **GROW INTELLECTUALLY AND EMOTIONALLY**. And you'll make **LIFELONG FRIENDS** in the process.

Our residence halls are more than a group of students living together—they are a community. Your hall section is led by a resident assistant (RA), who is a student like you. RAs plan section events and gatherings to ease your transition to college and help connect all the students living in your area. Each hall also has a resident director (your RD), a recent college graduate who also lives in the hall.

You'll also be assigned a student academic advisor (we call them SAs). This fellow student works with your RA to offer additional academic support and to connect you with resources like tutors and study groups (see page 10).

#### **Meal Plans**

Food service at Whitman College is provided by Bon Appétit. You can learn more about our on-campus dining options, view menus and read about our Flex Dollars meal plans at **whit.mn/meals**.

#### **Housing Assignments**

You will receive information about on-campus room assignments in early August. If you haven't filled out your housing questionnaire in the applicant portal, please do so as soon as possible. You can access the form at **engage.whitman.edu/account/login**. This information is required to complete room assignments.

In August, look for an email and physical letter containing your residence hall (and roommate, if applicable) information.

#### **Mailing Services**

You will be assigned a mailbox at the post office in the Reid Campus Center when you arrive, but your mailbox number does not need to be included in your address.

If you need to send boxes to Whitman ahead of your arrival, please ship them using the address shown below. Please do not ship items more than two weeks before the beginning of the semester. You can pick up your packages on Move-In Day (Aug. 25) at Reid Campus Center.

#### Your Mailing Address

Your mailing address while enrolled at Whitman is:

Your Name Whitman College 280 Boyer Ave. Walla Walla WA 99362



#### Will You Need a Car?

Whitman does not recommend students bring cars to campus. Most students find they don't need them. Parking is also extremely limited. The good news is that campus is within walking distance to downtown, a grocery store, restaurants and coffee shops. Walla Walla has affordable public transit and is bike- and pedestrianfriendly. The college offers a free bike share program and has an on-campus bike repair shop. There are ride-sharing services in town—to catch a ride from our local airport, for example. And the college coordinates bus services to Seattle and Portland during academic breaks, and the Grape Line Shuttle offers service to the airport in Pasco, Washington. These options also align with Whitman's commitment to sustainability. For more information, visit whitman.edu/transportation.



## Are You Ready To Make Your Room Your Own?

Review the lists below for more information about what we provide in each residence hall room, things you'll need (or may want) to bring yourself and some items you should leave at home.

#### Things we provide

- Bed, with extra-long twin mattress (80 inches).
   Beds in Prentiss Hall are standard twin size.
- Mattress cover
- · Desk and chair
- · Wardrobe with storage/shelving
- Chest of drawers
- · Window blinds
- Bulletin board
- Whitman Wi-Fi
- Ethernet port for wired internet connections

#### Things you'll likely want

- · Cloth facial coverings (masks)
- Bedding (pillows, extra-long twin sheets, blankets, bedspread)
- · Bath and hand towels
- Hangers
- Study lamp. A lamp is provided in Jewett Hall.
- Wastebasket
- · Laundry basket and detergent
- Small fan

#### Things you may want

- Dishes, silverware, mugs
- Disinfectant wipes
- · Hand sanitizer
- Ethernet cable and adapter for your computer
- Flame-retardant decorations
- A mini fridge: Refrigerators are available for rent for \$80 a year. To reserve one, fill out the form at whit.mn/fridge.

## We highly recommend you have a computer

and a few related items for your Whitman education. For more specific equipment recommendations, or if you need assistance, go to whit.mn/tech-tips.

#### **Things NOT to bring**

- Halogen lamps
- Weapons, including firearms
- Pets (fish are OK)
- Furniture, such as a bed or desk
- · Double-sided sticky tape or squares
- Full-size appliances. All section lounges have kitchenettes.

#### Take a video tour of each residence hall

Learn about their furnishings and watch video tours. whitman.edu/residence-life/halls

#### **Questions?**



509-527-5297



on\_campus\_housing@whitman.edu





## **Advising and Registration**

In preparation for fall registration, you'll have a group advising session as well as meet virtually one-on-one with your pre-major academic advisor to select classes and talk about requirements. To access advising information and sign up for sessions go to whit.mn/new-student-advising or use the QR code at right.

**Group Advising Session** — First-year students will attend a virtual group advising session with Senior Associate Dean of Students Juli Dunn to discuss advising, distribution requirements, registration and expectations around academic integrity. Group advising is required for all first-year and transfer students. The sessions will run between June 8-15.

**Department Advising** — All incoming students can sign up for optional advising appointments with individual departments from June 16-18.

**First Year Seminars** — You will receive information about the required First Year Seminars and descriptions of the different learning communities in mid-June. You will need to submit your four preferred learning communities by Friday, June 25. You will learn which course you have been assigned to when you receive your schedule from the Registrar's Office.

**Pre-Major Academic Advisor**—First-year students will schedule a video appointment to meet with an academic advisor between July 7-21. Pre-major advising is required for all new students. Your pre-major academic advisor will help you create your course wish list.

**Class Registration** — The Registrar's Office will use your wish list (see "Search for Classes" on page 10) to create your final course schedule, including adding a section of the First Year Seminars. You can expect your first-year schedule on Monday, Aug. 2, and you will be able to make changes during the first week of classes.

**TRANSFER STUDENTS** will receive an email to schedule their registration appointment after their credits have been transferred to Whitman. Senior Associate Dean of Students Juli Dunn will conduct these advising and registration appointments by phone in July.

## All your advising needs!

Sign up and learn more about advising at whit.mn/newstudent-advising



### Have questions about registration?

The Registrar's Office and Senior Associate Dean of Students Juli Dunn are available over the summer to provide answers to your questions about registration, course selection and advising.

#### Registrar's Office

Phone 509-527-5983
Fax 509-522-4431
Email registrar@whitman.edu

Online whitman.edu/registrar

#### **Pre-Major Advising**

Phone 509-522-4403 Email dunnjl@whitman.edu

Online whit.mn/new-student-advising

### **Academic Success Starts Here**

We believe a liberal arts education meets two important objectives: preparation for intelligent living and preparation for a successful career. Regardless of your major, your Whitman education will help you develop the ability to think critically and analyze complex issues.

How you plan your academic coursework while at Whitman supports those objectives. We have multiple resources available to help you be successful:

**Whitman College Catalog** — The catalog is the primary source of information about current courses, general college policies, and requirements for graduation, majors and special programs. You can download the current catalog at **catalog.whitman.edu**.

Search for Classes — After you have activated your Whitman email account, log in to MyWhitman to use the Course Search tool. It will help you plan your schedule and see what classes are being offered. You can create a wish list of classes by clicking the addition symbol (+) to the left of the class and saving your changes. This can aid you in finding the courses you are interested in when it is time to register, but it does not guarantee you a space in the class.

**Pre-Major Advising** — As an incoming student, you will be assigned a pre-major advisor who will help you plan your academic coursework. You will have a pre-major advisor until you declare a major, usually spring semester of your sophomore year. After that, you will select an advisor from your major department.

**Student Academic Advisors**—Student academic advisors (SAs) are assigned to residence halls and support first-year students. SAs are specially trained returning students who can help you select courses, navigate the catalog and answer questions you may have about classes. They will be able to help you with writing papers and can assist in arranging free tutoring assistance if you are having trouble with your coursework or if you need to improve your time management or study skills.

Pre-Health, Pre-Law and Pre-Education

Advising — Whitman College offers specialized advising for students interested in going into the health, law or education fields. These advisors can help you plan coursework and select a major that will assist you in your long-term goals. Visit the Careers, Professions and the Liberal Arts section of the academics website, whitman.edu/academics, for more information.

#### First Year Seminars

The First Year Seminars—Exploring Complex Questions (GENS 175) and Making Powerful Arguments (GENS 176)—combine a fall course that emphasizes interdisciplinary exploration and intellectual risk-taking with a spring seminar that features in-depth investigation of a focused topic. Both seminars will help you improve the reading, writing and discussion skills you will rely on throughout your time at Whitman. Course descriptions for fall seminars will be sent to you over the summer, when we will ask you to indicate your preferred courses. We will do our best to register you based on your choices.

Transfer students with fewer than 58 credits will take GENS 175 but may receive equivalent credit for GENS 176 for a comparable course taken at another institution.

## Advanced Placement and International Baccalaureate Credit

For Fall 2021, Whitman College will continue to give credit or equivalency for College Board Advanced Placement Exams. For detailed information, refer to the "Academics" section of the online catalog. You may receive up to 30 credits for combined Advanced Placement (AP) and International Baccalaureate (IB) exam scores. If you wish to take a course at Whitman for which you received AP credit, contact the Registrar's Office.

If you believe you are eligible for AP or IB credit, request that an official report of your scores or examinations be sent directly from the College Board or International Baccalaureate Program to Whitman College as soon as they are available.

#### General Certificate of Education (GCE) Advanced Level Examinations

Credit may be awarded for select General Certificate of Education (GCE) Advanced Level examinations (Cambridge A-Levels) pending review of each exam syllabus. Students interested in pursuing such credit should contact the Registrar's Office.



#### **Transfer Credit**

All transfer credit is evaluated on a course-by-course basis. Transfer credit includes courses taken at any college or university. If you have completed or are planning to complete any college coursework prior to starting classes at Whitman, you must request that the institution you attend(ed) send an official transcript of all your previous college or university coursework directly to the Whitman Registrar's Office as soon as possible. You will also need to complete and electronically submit a Transfer Credit Eligibility Form, located online at whit.mn/tcred.

After your official transcript(s) is evaluated, you will be given a Transfer Equivalency Report. Learn more at **whitman.edu/registrar**.

#### **Running Start and Financial Aid**

If you participated in Running Start and wish to transfer credits to Whitman College, you may see an impact in the

number of semesters for which you are eligible for your full financial aid award. There are two options available:

**OPTION 1** — Transfer all Running Start coursework accepted by Whitman. You will qualify for available financial aid consistent with the class-level determined by the total number of credits transferred to Whitman. See "Classification of Students" in the "Academics" section in the online catalog.

**OPTION 2** — Transfer no more than 14 dualenrollment semester-equivalent credits accepted by Whitman. You will be considered a first-year student for purposes of financial aid.

Students with Running Start credit will be provided a Running Start Options Selection Form and must declare Option 1 or 2 during initial registration. For more information, contact the Office of Financial Aid at finaid@whitman.edu or 509-527-5178.



## **Writing Assessments**

A key component of a Whitman education is being able to articulate complex ideas in writing. You've been admitted to Whitman, so we recognize that you're already a skilled writer.

The college supports the continued development of your writing skills through our Department of Rhetoric, Writing and Public Discourse. All new students will participate in a writing exercise online prior to the beginning of the semester. In your Whitman email, you'll receive instructions on how to complete this writing exercise.

Our writing faculty will evaluate these writing samples to identify students who would benefit from the first-year writing course: Rhetoric, Writing and Public Discourse 170 (RWPD 170), and those who would be exempt from taking this course.

## Assessment Accommodations

If you need accommodations for the writing assessment, please contact our Academic Resource Center at arc@whitman.edu or 509-527-5213.

RWPD 170 is structured to serve the needs of entering and advanced students. This class helps students strengthen their skills in order to best be successful in academics at Whitman. If our writing faculty select you for RWPD 170, the Registrar's Office will add it to your schedule. If you place out of RWPD 170, you will need to identify an additional course or courses on your registration wish list. Anyone who does not complete the writing exercise will be registered for RWPD 170.

#### **Center fOr Writing and Speaking**

The Center fOr Writing and Speaking (or COWS) offers support for all students at Whitman College. COWS offers trained student tutors, writing workshops and one-on-one consultations on writing and speaking. COWS is available to help you along every step of the writing process—from brainstorming to polishing. You can find COWS in Olin Hall, Room 191. Drop in or make an appointment. Learn more at whitman.edu/cows.

The college supports writing in a variety of ways. The student academic advisors (SAs) assigned to first-year residence hall sections are trained to support developing writers. Some courses across the college employ writing fellows who support instruction in writing, and the Department of Rhetoric, Writing and Public Discourse offers coursework at all levels.

### **Placement Tests**

If you are interested in taking calculus, chemistry and foreign language courses, you are advised to take a placement exam in order to register for the correct course. These tests are available online and should be taken by July 15. Access the exams at whit.mn/place.

#### Chemistry

The Chemistry Department has three tracks of introductory chemistry; which track you pursue depends on your interest and the other courses you have taken in the subject. Track 1 is for students who are considering a major outside of the sciences, and Tracks 2 and 3 are for students who are considering a major in biology, biochemistry, biophysics and molecular biology (BBMB), chemistry or geology, or pursuing a health career. The chemistry placement test is required for all students interested in either Track 2 or 3. One semester of an introductory course with lab from either Track 2 or 3 is recommended for students considering a geology major. If you have any questions, contact Associate Professor Nate Boland at bolandne@whitman.edu or 509-527-5906, or Associate Professor Tim Machonkin at machonte@whitman.edu or 509-527-5799.

AP AND IB CREDIT — If you received a score of 4 or 5 on the AP Chemistry exam or a score of 5, 6 or 7 on the IB Chemistry exam, you will receive three credits of general chemistry (CHEM 125) after Whitman College receives your exam report. Students cannot earn credit toward the CHEM 135 lab. All students, even those with AP or IB chemistry credit, are required to complete the chemistry placement test.

**TRACK 1** — These introductory courses, intended for students not majoring in the sciences, fulfill the science and the quantitative analysis distribution requirement. They introduce chemistry concepts in the context of applied disciplines. You may take either course for credit, but not both.

CHEM 100 — Introduction to
Environmental Chemistry
CHEM 102 — The Chemistry of Art

**TRACK 2** — Introductory courses review foundational knowledge covered in a typical high school chemistry course, but in more depth, and introduce

advanced concepts required for students majoring in a science discipline.

**CHEM 111**— Problem-Solving in Chemistry. This class is a co-requisite for CHEM 125, depending on your placement score.

CHEM 125 and 126 — General Chemistry I and II
CHEM 135 and 136 — General Chemistry
Lab I and II

**TRACK 3** — Advanced general chemistry with lab (CHEM 140) is an accelerated one-semester course that covers introductory general chemistry concepts in greater detail and at a faster pace while building on the background material learned in high school. This course also introduces advanced topics that are not covered in our regular general chemistry sequence in Track 2.

**CHEM 140** — Advanced General Chemistry Lecture and Lab

#### **Calculus**

You can access the calculus placement exam at **whit.mn/place**. Most calculus exams given at Whitman limit the use of calculators, so your placement exam will be most accurate if you do not use a calculator. The exam will help you and our faculty determine which of the following courses will best suit you:

**MATH 125 — Calculus I —** This is the appropriate course for students who have never taken calculus and are interested in a major that requires one or more calculus courses. It is important that the student have a good background in precalculus skills as very little review of prerequisite material is provided.

MATH 126 — Calculus II — Most students who earned a 4 or 5 on the Calculus AB exam are successful in this course. You will earn three credits on your transcript from your AP exam. Some of the topics in Math 126 on integration will be familiar, but most of the material on sequences and series will be new.

MATH 225 — Calculus III — If you earned a 4 or 5 on the Calculus BC exam, you should enroll in this course. You will earn six credits on your transcript from your AP exam. Students who earned a 4 or 5 on the Calculus AB exam can take the placement exam to see if they are ready for MATH 225. If you start



in MATH 225, you will receive only three credits on your transcript from the AP exam. However, successful completion of MATH 225 means that you do not need to have credit for MATH 126 on your transcript.

The results of your placement test are not binding. You may choose to enroll in a lower-level calculus course if you do not feel prepared for Calculus II or Calculus III, but then you will not be awarded the corresponding AP credit on your transcript. You must submit such a decision to the Whitman Registrar's Office via your Whitman email account.

If you are unsure which course is the best choice for you after taking the placement exam, contact mathematics department chair Russ Gordon at **gordon@whitman.edu** or chat with any member of the department during registration. If, after the first week or so of classes, you decide that a different level of calculus is better suited for you, you should not have trouble changing sections during the standard add/drop period.

#### Foreign Languages

Whitman College offers courses in Arabic (first year only), Chinese, French, German, Classical Greek, Japanese, Latin and Spanish, with majors in Chinese, Classics and Classical Studies, French and Francophone Studies, German Studies, Hispanic Studies, and South Asian and Middle Eastern Studies, as well as minors in each of these areas.

Students who have studied French, German, Japanese or Spanish must take a placement test before enrolling in a course in that language. It is not necessary to take the placement test if you are beginning a foreign language you have not previously studied. Activate your Whitman account and then go to **whit.mn/place** to access the online assessment. Students who need to take the Japanese placement exam should contact Associate Professor Yuki Shigeto at **shigety@whitman.edu.** 

Students interested in studying Chinese or Classics (Greek or Latin) can review language requirements for these courses at **whit.mn/place**. There is no separate evaluation.


#### If you have questions or need assistance selecting the correct language course, contact:

Chinese	Associate Professor Donghui He	hed@whitman.edu	509-527-5891
Classics	Associate Professor Kate Shea	sheakj@whitman.edu	509-527-5894
French	Professor Nicole Simek	simeknj@whitman.edu	509-527-5054
German	Assistant Professor Emily Jones	jonesee@whitman.edu	509-527-5756
Hispanic Studies	Associate Professor Carlos Vargas-Salgado	vargasca@whitman.edu	509-527-5784
Japanese	Associate Professor Yuki Shigeto	shigety@whitman.edu	509-527-5785

## **Fall 2021 Academic Calendar**

Residence halls open for new students	AUGUST 25
New Student Orientation begins	AUGUST 25
Fall semester classes begin	AUGUST 31
Fall break	OCTOBER 7-8
Thanksgiving break	NOVEMBER 22-26
Fall final exams	DECEMBER 13-17

Please note: Students and families will be informed of any changes to the academic calendar caused by health and safety requirements on campus.





Stay tuned for more details on in-person orientation in Walla Walla, as well as virtual orientation components you will complete over the summer. It

will all be in Juli's Monday emails. (See page 3.)



# **OWLS Your Opening Week Leaders**


#### Whoooooo's excited to meet you?! YOUR OWL.

We've recruited a group of enthusiastic and wise Whitties—who have been in your place—to be with you on your first week journey. They'll lead small groups of new students during orientation, and be a friendly face and helpful resource along the way.

#### **AUGUST 25-26**

# Welcoming Whitman Families

Family Orientation will start at 4 p.m. on Wednesday, Aug. 25 with the New Student & Family Welcome and continue through Thursday, Aug. 26—ending with the Family Farewell Reception at 4:30 p.m.





At Whitman, you'll find so many ways to get involved, including interest and affinity clubs, club sports, community service programs, Greek Life and so much more!

You can see a list of existing clubs and organizations at **whitman.presence.io**.

When you get involved on campus, you'll meet other Whitties, develop leadership skills, expand your interests, explore new ideas and give back to the community. These activities also give you skills you need to be successful after graduation.

**EXPLORE, DABBLE, START UP!** Try something new that sounds interesting. You never know where you will discover a new passion or opportunity to learn and grow. And like many Whitties before, you may decide to start your own club or organization!

## **Pathways Leadership Program**

Pathways is a self-directed leadership program that engages interested Whitman students in personal growth and development. Through Pathways, you will—over four years—develop your leadership skills as you explore and evolve and prepare for pursuits and passions after Whitman.

**STEP-BY-STEP SUCCESS.** The Pathways Leadership Program takes you from your first year to celebrating your success and earning a Pathways Leadership Award your senior year. Learn more at **whit.mn/pathways**.

# **WOOT! New Program** for First-Year Whitties



The Whitman College Outdoor Program (OP) has created a new program just for you: **Whitman Outdoor Orientation Trips** (WOOT).

WOOT is sponsoring outdoor adventures during fall break weekend (Oct. 7-10, 2021) that are designed for first-year students to get out into the wilderness with fellow Whitties. New friends, new places ... what could be better?!

Learn more about the trips at **whit.mn/WOOT**.

**The OP will be here for you all year long.** Take a mountain biking class. Learn to climb. Kayak in the pool. Go snowshoeing. Rent some gear. Adventure awaits!



## **Meet Your Campus Support Team**

While you're a student at Whitman, you'll have a team of faculty, staff and students who are dedicated to your success. You'll meet the members of your support team during orientation events. These individuals are here to help you get settled in your residence hall, provide additional academic, social and emotional support, provide career and internship opportunities, and so much more. They'll get to know you, your goals and dreams, and help you achieve them. We encourage you to meet with the members of your support team often to make the most of your time at Whitman and the resources available to you.



#### **Academic Resource Center**

The Academic Resource Center (ARC) is available to help you succeed academically. ARC assists students who need accommodations and provides academic coaching. ARC also oversees student academic advisors (SAs) and provides peer tutors.

#### **Disability Support Services**

Whitman College is committed to making our campus, classes and activities accessible to all students, including those with physical, medical, learning and psychological disabilities.

If you need accommodations—whether in academics, residence life or around campus—please contact our Academic Resource Center at **arc@whitman.edu** or **509-527-5213** prior to arriving on campus. This helps us provide the best service to all students and ensures you have what you need to be successful. Learn more at **whit.mn/dss**.

#### **Career Coaching**

At Whitman, you won't wait until your senior year to begin thinking about your best life after college. For Fall 2021, our Student Engagement Center (SEC) is launching a new Career Coaching program for Whitties.

Right from the start, your Career Coach can introduce you to resources, programs, groups and opportunities to enhance your areas of study and to **PROMOTE GROWTH AND PROFESSIONAL DEVELOPMENT** as you consider what passions and careers speak to you. The SEC will be there for you every step of the way—from first year to first career. Expect to hear more on this over the summer!

#### **Activate your account**

Don't miss any important updates. Plan on checking your Whitman email weekly throughout the summer.





## Welty Student Health and Counseling Centers

The college recognizes mental and physical health as essential to student learning. The Welty Student Health and Counseling Centers, conveniently located on campus at the intersection of Boyer Avenue and Merriam Street, offer primary health care and counseling services. While housed in the same area, the services that each area offers, as well as staff and hours of operations, are different.

#### Welty Student Health Center

The center is staffed by registered nurses. Medical providers are on site each weekday for medical evaluation and treatment.

In order for us to provide the most effective health service, please complete the Welty Student Health Form online at **whit.mn/checkin** by Aug. 15, 2021.

Required Immunizations —Proof of COVID-19 vaccination will be required for all students for the 2021-2022 academic year. Students who choose not to get vaccinated, with a very narrow exception for medical and religious reasons, will not be allowed to start school in the fall and will need to take a leave of absence.

The college also requires you to provide evidence you received two doses of Mumps, Measles and Rubella (MMR) after your first birthday. Other vaccine dates are appreciated but not required. Failure to provide immunization records will result in you being unable to register for fall semester classes.

**Tuberculosis Screening** — If you answer yes to any of the following questions, you will be required to have an additional tuberculosis screening. This blood test is conducted at the Welty Student Health Center during orientation activities.

- Have you ever had a positive tuberculosis skin or blood test?
- Were you born in or had frequent prolonged visits to any of these continents: Central America, South America, Africa, Eastern Europe, Asia?
- Have you been vaccinated with BCG vaccine? This is a tuberculosis vaccine given routinely in countries outside the United States.
- Have you been a resident, volunteer or health care worker serving those with increased tuberculosis risk?

#### **Health and Accident Insurance**

Health and accident insurance is important for all



#### Welty Student Health Center

Address 11 Merriam St.

Walla Walla, WA 99362

Phone 509-527-5281

509-527-5295

Fax 509-527-4999

Web whitman.edu/health-center

Whitman College students. It is the college's expectation that students have personal health insurance. If you are an international student, the college will provide a plan for you and charge it to your student account. If you have insurance questions, contact health center Director Claudia Ness at **509-527-5040** or International Student Advisor Greg Lecki at **509-527-5001**. The health center is open to all degree-seeking students regardless of the type of health insurance you have.

#### **Medical Records and Confidentiality**

Your medical record is not part of the college academic records system; it remains in the health center and is strictly confidential. No medical information can be released without your written permission, and you may designate what information is to be given and to whom it is to be directed.

Exceptions to the confidentiality rule will be made

only in case of a court order, reportable communicable diseases or results of a criminal offense.

Parents may contact the health center with questions and concerns. However, in compliance with the federal Health Insurance Portability and Accountability Act (HIPAA), we are unable to release information regarding their student's health records or health status unless the student has signed a release of information form specifically allowing their parents to have access to their health status or records.

#### **Health Center Services**

- · Nursing care with licensed staff
- · Physician available for examination and consultation daily
- Gynecological services

- Simple lab tests (such as strep tests, urinalysis, mono, etc.) available on-site
- Blood draws, which are sent to facilities off-site for lab test results
- Routine immunizations, including flu shots
- Medical equipment for loan, such as crutches
- Transportation, as needed, to health appointments in the community
- · Physical examinations required by outside organizations (overseas study, Peace Corps, etc.)
- Student employment
- Health care education, counseling and consultation
- Internet access in student lounge and all patient rooms
- Travel health consult and immunizations available
- · Testing for sexually transmitted disease

#### Whitman College Counseling Center

We're here to be sensitive to your mental health needs and assist you any way we can. We are staffed by licensed mental health practitioners who will work with you to decide on the best approach for you.

#### **Counseling Center Services**

We offer a variety of services free of charge, including individual, group and consultation meetings. One of our mental health practitioners will talk with you about your concerns and use their education and training along with the information that you share to determine how to best help you. Some students will become clients of the counseling center, while others may be referred to a group or mental health practitioner off-campus.

#### Confidentiality

The Whitman College mental health practitioners ensure confidentiality in keeping with ethical standards and legal requirements of the state of Washington (RCW 70.02.050). The information that you share with us will be treated as private and confidential. Your information can be shared with others if/when you give written consent/permission through a release of information form. Also, the mental health practitioners will share necessary confidential information in the following situations without your authorization:

• When there is a reasonable belief that there is a threat to the health and/or safety of you or others

- For essential government functions and judicial/law enforcement proceedings
- For assistance to public health activities

All Whitman mental health practitioners are mandated reporters in the state of Washington. By law, they are required to disclose certain confidential information, including suspected abuse or neglect of children, suspected abuse and neglect of vulnerable adults (RCW 26.44.03) or as otherwise required by law.

#### **Counseling Center**

Address 11 Merriam St.

Walla Walla, WA 99362

509-527-5195 **Phone** 509-527-4999

Fax

Web whitman.edu/counseling-center

IN AN EMERGENCY: The Walla Walla Crisis Team can assist Whitman students, on and off campus, with mental health emergencies. Call 509-524-2920.

#### **Whitman College Contact Information**

Academic Resource Center	509-527-5213
Admission	509-527-5176
Athletics	509-527-5921
Bookstore	509-527-5274
Counseling Center	509-527-5195
Dean of the Faculty	509-527-5397
Dean of Students	509-527-5158
Financial Aid	509-527-5178
Health Center	509-527-5281
Intercultural Center	509-527-5596
Orientation	509-527-5208
Outdoor Program	509-527-5965
Penrose Library	509-527-5191
Post Office	509-527-5903
President's Office	509-527-5132
Registrar	509-527-5983
Reid Campus Center	509-527-5200
Residence Life	509-527-5297
Security	509-527-5777
Student Accounts	509-527-5143
Student Engagement Center	509-527-5183
Technology Services	509-527-4976



Whitman College is located on the traditional Cayuse, Umatilla and Walla Walla homelands. We pay our respect to tribal elders both past and present and extend our respect to all indigenous people today. We honor their stewardship of the land and ecosystem and commit to continuing that important work.

Whitman College has a strong commitment to the principle of nondiscrimination in all its forms. In its admission, educational and employment practices, programs and activities, Whitman College does not discriminate on the basis of race, color, sex (including pregnancy and parenting status), gender, gender identity or expression, genetic information, sexual orientation, religion, age, marital status, national origin, disability, veteran status or any other basis prohibited by the Civil Rights Act of 1964, Title IX of the Educational Amendments of 1972, Section 504 of the Rehabilitation Act of 1973 and applicable federal, state or local laws.

### Activate Your Account

whit.mn/acct



## All your advising needs!

Sign up and learn more about advising at whit.mn/newstudent-advising

